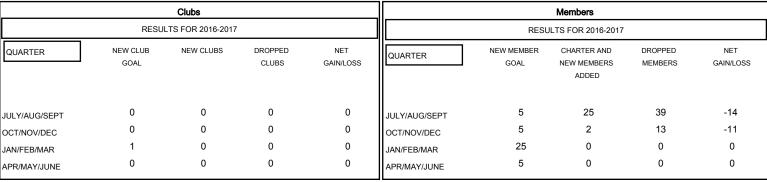


MONTHLY MEMBERSHIP PROGRESS REPORT

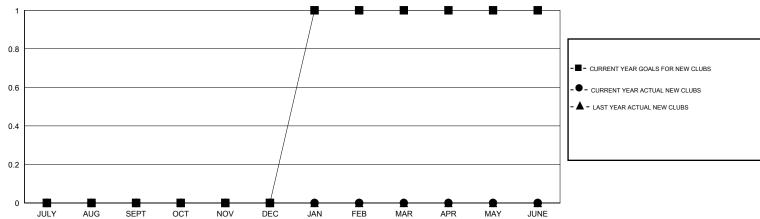
District 18 O

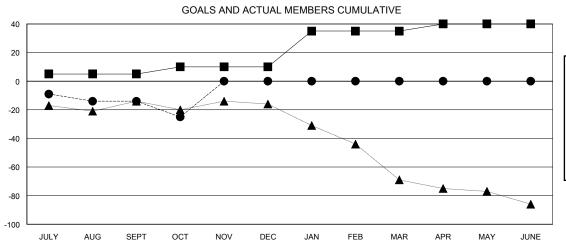
Results as of: 10/31/2016

GMT: HARVEY WHITLEY LOCATION GEORGIA GMT CA 1



GOALS AND ACTUAL NEW CLUBS CUMULATIVE





- 🔳 -	CURRENT YEAR GOALS FOR NEW
мемв	ERS

- CURRENT YEAR ACTUAL MEMBERS

- ▲ - LAST YEAR ACTUAL MEMBERS

DROPPED CLUBS: 0		17 CLUB NEW ME
DROPPED MEMBERS		
DECEASED	6	CLICK H
CLUB CANCELLED	0	ASSESS
OTHER	46	
TOTAL	52	

17 CLUBS OF 56 ADDED 1 OR MORE NEW MEMBERS	GENDER DISTRIBUTION MALE 887 (74.29%) FEMALE 307 (25.71%)	
CLICK HERE FOR HEALTH ASSESSMENT DATA	FAMILY UNIT MEMBERS HEAD OF HOUSEHOLD NON-HEAD OF HOUSEHOLD	178 87 91